# Peak Pruritus Numeric Rating Scale (PP-NRS) Response With Abrocitinib in Patients With Moderate-to-Severe Atopic Dermatitis (AD): Results From a Randomized, Phase 3 Clinical Trial

Eric L. Simpson,<sup>1</sup> Sonja Ständer,<sup>2</sup> Gil Yosipovitch,<sup>3</sup> Brian Kim,<sup>4</sup> Michael C. Cameron,<sup>5</sup> Marco DiBonaventura,<sup>5</sup> David Williams,<sup>6</sup> Svitlana Tatulych,<sup>7</sup> Chudy Nduaka,<sup>8</sup> Hernan Valdez<sup>5</sup>

<sup>1</sup>Oregon Health & Science University, Portland, OR, USA; <sup>2</sup>Center for Chronic Pruritus, University of Münster, Münster, Germany; <sup>3</sup>Miami Itch Center, Miller School of Medicine, University of Miami, Miami, FL, USA; <sup>4</sup>Center for the Study of Itch, Washington University School of Medicine, St. Louis, MO, USA; <sup>5</sup>Pfizer Inc., New York, NY, USA; <sup>6</sup>Syneos Health, Indianapolis, IN, USA; <sup>7</sup>Pfizer Inc., Groton, CT, USA; <sup>8</sup>Pfizer Inc., Collegeville, PA, USA

Presented at the American Academy of Dermatology 2020 Annual Meeting; March 20-24, 2020; Denver, Colorado



## **Disclosures**

**ELS** reports grants from Pfizer Inc., Eli Lilly, Kyowa Kirin, LEO Pharma, Merck, and Regeneron and personal fees from Pfizer Inc., Bausch Health (Valeant), Dermira, Eli Lilly, Galderma, LEO Pharma, Menlo Therapeutics, Novartis, Regeneron, and Sanofi Genzyme.

ss is an investigator for Dermasence, Galderma, Menlo Therapeutics, Novartis, and Trevi Therapeutics; a member of a scientific advisory board for Beiersdorf, Celgene, Galderma, Kiniksa, Menlo Therapeutics, Sienna Biopharmaceuticals, and Trevi Therapeutics; and a consultant for Bellus Health, Galderma, and Novartis.

**GY** is a consultant and advisor for Pfizer Inc., Bellus Health, Eli Lilly, Galderma, Kiniksa, Menlo Therapeutics, Sanofi-Regeneron, Sienna Biopharmaceuticals, and Trevi Therapeutics and a principal investigator for Pfizer Inc., Kiniksa, LEO Pharma, Menlo Therapeutics, Novartis, Sun Pharma, and Vanda Pharmaceuticals.

**BK** is a consultant and advisor for Pfizer Inc., AbbVie, Boehringer Ingelheim, Cara Therapeutics, Kiniksa, Menlo Therapeutics, and Sanofi-Regeneron; has received research grants from Cara Therapeutics, Celgene, and LEO Pharma; and is founder and stockholder in Nuogen Pharma.

MCC, MD, ST, CN, HV are employees and shareholders of Pfizer Inc.

**DW** is an employee of Syneos Health, which received financial compensation from Pfizer Inc., to conduct this study.

## JADE MONO-1: Introduction, Objective, Methods, and Baseline Characteristics

#### Introduction

- Abrocitinib is an oral once-daily JAK1 selective inhibitor under investigation for the treatment of AD
- JAK1 inhibitors may have unique itch-mitigating effects on AD¹
- In a phase 3 trial (NCT03349060; JADE MONO-1), abrocitinib was well tolerated and effective in adolescents and adults with moderate-to-severe AD<sup>2</sup>

## **Objectives**

- To assess PP-NRS2 and PP-NRS4 responder rates (≥2-point or ≥4-point improvement, respectively) and times to PP-NRS response
- To assess percentage change from baseline in PP-NRS overall and by baseline PP-NRS

#### **Methods**

- Randomized, double-blind, placebo-controlled trial of abrocitinib (200 mg or 100 mg) versus placebo
- Patients aged ≥12 years with AD ≥1 year
  - Moderate-to-severe AD (IGA ≥3, EASI ≥16, %BSA ≥10, PP-NRS ≥4)
  - Inadequate response or intolerance to topical medication, or need systemic therapy to control AD
- PP-NRS assessed at baseline, daily through day 15, and at weeks 4, 8, and 12

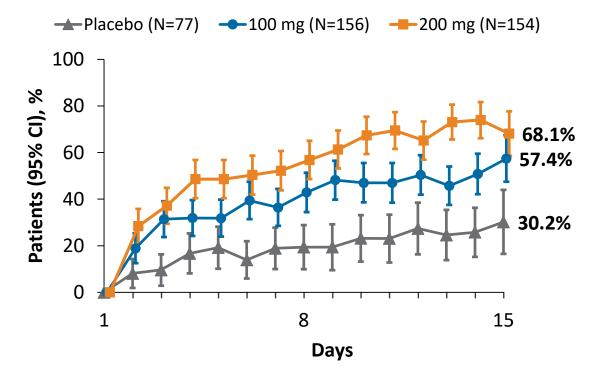
<b>Baseline Characteristics</b>		Total N=387	Placebo N=77	100 mg N=156	200 mg N=154
Age, mean (SD), y		32.5 (16.0)	31.5 (14.4)	32.6 (15.4)	33.0 (17.4)
Age group, n (%)	<18 years	84 (21.7)	17 (22.1)	34 (21.8)	33 (21.4)
Disease duration, median (range), y		19.8 (1-69)	18.8 (2-66)	21.3 (1-69)	18.9 (1-65)
IGA, n (%)	Moderate (3)	229 (59.2)	46 (59.7)	92 (59.0)	91 (59.1)
	Severe (4)	158 (40.8)	31 (40.3)	64 (41.0)	63 (40.9)
EASI, mean (SD)		30.5 (13.6)	28.7 (12.5)	31.3 (13.6)	30.6 (14.1)
PP-NRS, mean (SD)		7.0 (1.9)	7.0 (1.8)	6.9 (2.0)	7.1 (1.9)
PP-NRS, n (%)	<7	139 (35.9)	26 (33.8)	64 (41.0)	49 (31.8)
	≥7	247 (63.8)	51 (66.2)	91 (58.3)	105 (68.2)

<sup>%</sup>BSA, percentage of body surface area; EASI, Eczema Area and Severity Index; IGA, Investigator's Global Assessment; JAK1, Janus kinase 1; PP-NRS, Peak Pruritus Numerical Rating Scale (used with permission of Regeneron Pharmaceuticals, Inc. and Sanofi).

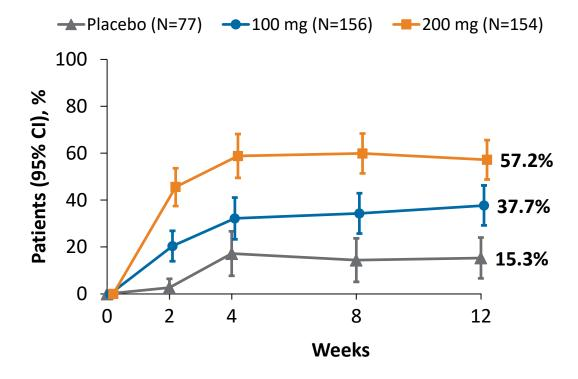
Oetjen LK et al. Cell. 2017;171(1):217-228.e13.
 Simpson E et al. Presented at: 28th EADV Congress; October 9-13, 2019; Madrid, Spain.

## JADE MONO-1: PP-NRS Response

# PP-NRS2 Response: Rapid Onset of Itch Response



# **Greater PP-NRS4 Response Over 12 Weeks for Abrocitinib Versus Placebo**



Placebo	100 mg	200 mg
19 (8-57)	7 (6-9)	4 (3-5)

Median time to response, median (range), days<sup>a</sup>

Placebo	100 mg	200 mg
92 (85-NE)	84 (56-NE)	14 (11-29)

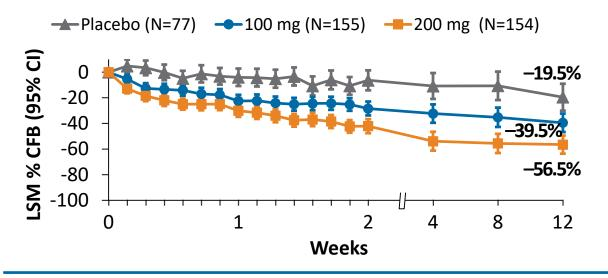
# Percentage Change in PP-NRS, Safety, and Conclusions



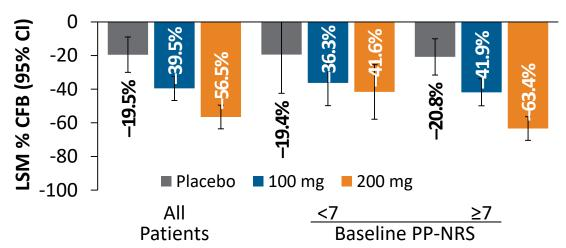
this QR code are for your personal use only and may not be reproduced without permission from the authors.

Scan to download a reprint of this poster.

# Percentage Change in PP-NRS Greater for Abrocitinib Versus Placebo



## Percentage Change in PP-NRS at Week 12: Large Responses to Abrocitinib Regardless of Baseline PP-NRS



## **Safety Results**

- TEAEs were reported for 120 (77.9%), 108 (69.2%), and 44 (57.1%) patients in the 200-mg, 100-mg, and placebo groups, respectively; serious AEs were reported for 5 (3.2%), 5 (3.2%), and 3 (3.9%) patients, respectively
- There were no cases of venous thromboembolism, major cardiovascular AEs, or death
- There were no clinically significant changes in hemoglobin, neutrophils, or lymphocytes; however, there was a doserelated numeric decrease in median platelet count in patients treated with abrocitinib that improved toward baseline levels after the nadir at week 4
- · No clinical sequelae or hemorrhagic events were reported

### **Conclusions**

 Abrocitinib was well tolerated and it rapidly (within 1 day) and significantly improved pruritus versus placebo, regardless of baseline PP-NRS